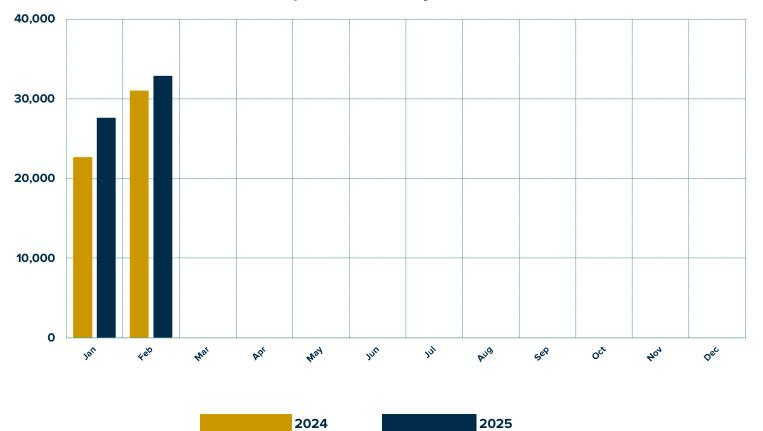
## **February 2025 RV Wholesale Shipment Summary**

		Change			Change
FEB	FEB	Over	YTD	YTD	Year
2024	2025	Last Year	2024	2025	To Date
21,246	22,532	6.1%	36,678	41,632	13.5%
4,934	6,316	28.0%	8,525	11,495	34.8%
526	537	2.1%	796	860	8.0%
278	257	-7.6%	508	561	10.4%
26,984	29,642	9.9%	46,507	54,548	17.3%
718	671	-6.5%	1,295	1,221	-5.7%
1,017	716	-29.6%	1,739	1,294	-25.6%
2,305	1,842	-20.1%	4,157	3,437	-17.3%
4,040	3,229	-20.1%	7,191	5,952	-17.2%
21.02/	22 974	6.0%	52 609	60 500	12.7%
	21,246 4,934 526 278 26,984 718 1,017 2,305	2024 2025  21,246 22,532 4,934 6,316 526 537 278 257  26,984 29,642  718 671 1,017 716 2,305 1,842  4,040 3,229	FEB         FEB         Over           2024         2025         Last Year           21,246         22,532         6.1%           4,934         6,316         28.0%           526         537         2.1%           278         257         -7.6%           26,984         29,642         9.9%           718         671         -6.5%           1,017         716         -29.6%           2,305         1,842         -20.1%           4,040         3,229         -20.1%	FEB         FEB         Over         YTD           2024         2025         Last Year         2024           21,246         22,532         6.1%         36,678           4,934         6,316         28.0%         8,525           526         537         2.1%         796           278         257         -7.6%         508           26,984         29,642         9.9%         46,507           718         671         -6.5%         1,295           1,017         716         -29.6%         1,739           2,305         1,842         -20.1%         4,157           4,040         3,229         -20.1%         7,191	FEB         FEB         Over         YTD         YTD           2024         2025         Last Year         2024         2025           21,246         22,532         6.1%         36,678         41,632           4,934         6,316         28.0%         8,525         11,495           526         537         2.1%         796         860           278         257         -7.6%         508         561           26,984         29,642         9.9%         46,507         54,548           718         671         -6.5%         1,295         1,221           1,017         716         -29.6%         1,739         1,294           2,305         1,842         -20.1%         4,157         3,437           4,040         3,229         -20.1%         7,191         5,952

#### **Total Shipments Monthly vs. Last Year**

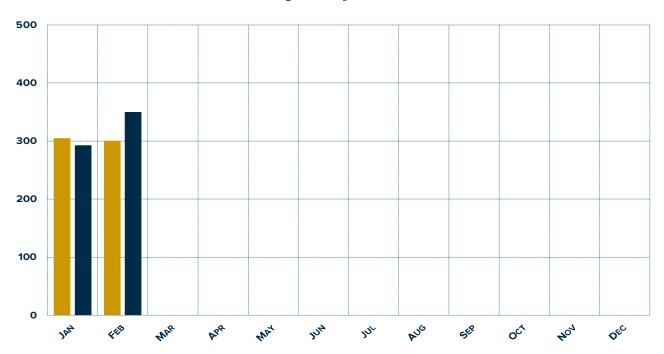


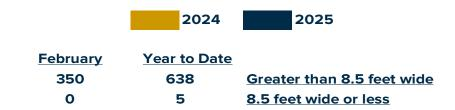


## **February 2025 PMRV Wholesale Shipment Summary**

	Change			Change		
	February	February	Over	Cum.	Cum.	Year
	2024	2025	Last Year	2024	2025	To Date
Park Model RVs	300	350	16.7%	605	643	6.3%

### **Total Monthly Shipments vs. Last Year**





<sup>\*</sup> Year to date numbers can differ from reported numbers.



<sup>\*\*</sup> Canadian shipments removed from monthly and year-to-date totals

# **February 2025 PMRV Destination Summary**

#### Total Units = 334

Pacific	66	18.86%
Alaska	0	0.00%
California	54	15.43%
Hawaii	0	0.00%
Oregon	7	2.00%
Washington	5	1.43%

Mountain	27	7.71%
Arizona	15	4.29%
Colorado	2	0.57%
Idaho	1	0.29%
Montana	8	2.29%
Nevada	0	0.00%
New Mexico	0	0.00%
Utah	1	0.29%
Wyoming	0	0.00%

W. No. Central	19	5.43%
Iowa	0	0.00%
Kansas	0	0.00%
Minnesota	18	5.14%
Missouri	0	0.00%
Nebraska	0	0.00%
No. Dakota	0	0.00%
So. Dakota	1	0.29%

W. So. Central	50	14.29%
Arkansas	4	1.14%
Louisiana	0	0.00%
Oklahoma	3	0.86%
Texas	43	12.29%

E. No. Central	54	15.43%
Illinois	4	1.14%
Indiana	8	2.29%
Michigan	4	1.14%
Ohio	7	2.00%
Wisconsin	31	8.86%

E. So. Central	8	2.29%
Alabama	4	1.14%
Kentucky	0	0.00%
Mississippi	0	0.00%
Tennessee	4	1.14%

Outside US	16	4.57%
Asia	0	0.00%
Canada	16	4.57%
Europe	0	0.00%
Other	0	0.00%

South Atlantic	67	19.14%
Delaware	3	0.86%
Florida	25	7.14%
Georgia	16	4.57%
Maryland	0	0.00%
No. Carolina	17	4.86%
So. Carolina	4	1.14%
Virginia	2	0.57%
West Virginia	0	0.00%

Mid Atlantic	24	6.86%
New Jersey	6	1.71%
New York	3	0.86%
Pennsylvania	15	4.29%

New England	19	5.43%
Connecticut	7	2.00%
Maine	9	2.57%
Massachusetts	0	0.00%
New Hampshire	1	0.29%
Rhode Island	2	0.57%
Vermont	0	0.00%



<sup>\*</sup> Destination totals might not match shipment totals

<sup>\*\*</sup> Canadian shipment totals removed from shipment total